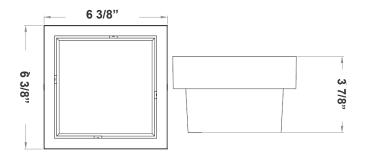
LRS SERIES Outdoor Lighting

LRS-G-MCT-C90-WH





Customer Name:
Project Name:
Note: Type:



6 3/8"(L) x 6 3/8"(W) x 3 7/8"(H)

LED Wall Pack with double-walled clear/frosted lens is ideal for general site lighting, loading docks, doorway, pathway and parking areas.

Features

- Back plate: Die-cast aluminum
- Polycarbonate Lens

- 7-Year Warranty
- Multi CCT Switch is Inside Fixture

Technical Specifications

Electrical:

Voltage: 120V AC 60Hz

Wattage: 12W

Power Factor: >0.90

Efficacy: 54 LPW

Mechanical:

- Back plate: Die-Cast Aluminum with Mounting/Gasket Installed
- Polycarbonate Lens
- Operating Temperature: -4°F to 104°F
- Wet Location
- 7-Year Warranty
- IP44

Lighting:

- LED Type/Brand: SMD 3030/ Philips Lumileds LEDs
- Total Lumens: 650LM
- Color Temperatures: 3000K/ 4000K/ 5000K
- Color Rendering Index: CRI ≥ 90
- Beam Angle: 90° x 110°
- Rated life: 70.000 Hrs

Applications:

 LED Wall Pack with double-walled clear/frosted lens is ideal for general site lighting, loading docks, doorway, pathway and parking areas.

Other Models:

• 12W | 650LM | LRS-G-MCT-C90-BK

• 12W | 650LM | LRS-G-MCT-C90-MGBR

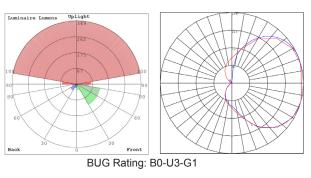


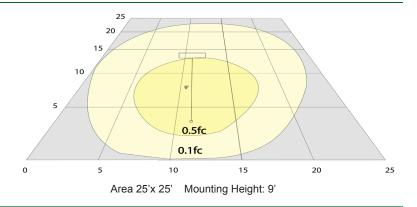







Photometrics: LRS-G-MCT-C90-WH





Other Views:







Side View

Front View

Back View

Performance Table: LRS-G-MCT-C90-WH

MODEL NO.	Wattage	Voltage	Lumens	Color Temp.	BUG Rating	LPW
LRS-G-MCT-C90-WH	12W	120V	650LM	3000K 4000K 5000K	B0-U3-G1	54

Sample Ordering

Model	Model		C	olor Temp	CRI	CRI Housing		
LRS	_	G	_	MCT	_	C90		WH

Other Models:



LRS-G-MCT-C90-MGBR



LRS-G-MCT-C90-BK

